

Petrol vacuum shredders, electric vacuum shredders and accessories

For home and professional users

For removing and shredding leaves and cuttings

Can also be used as a blower



27.2 cm³, **5.2 kg**^①. Comes with blower attachment as standard. Infinitely variable speed control, round nozzle, 2-MIX engine.

Order No. 4241 011 0924



27.2 cm³, **5.6 kg**^①. Ideal for cleaning large areas. Comes with blower attachment as standard. Infinitely variable speed control, round nozzle, flat nozzle, STIHL ElastoStart, STIHL anti-vibration system, 2-MIX engine, HD2 filter.

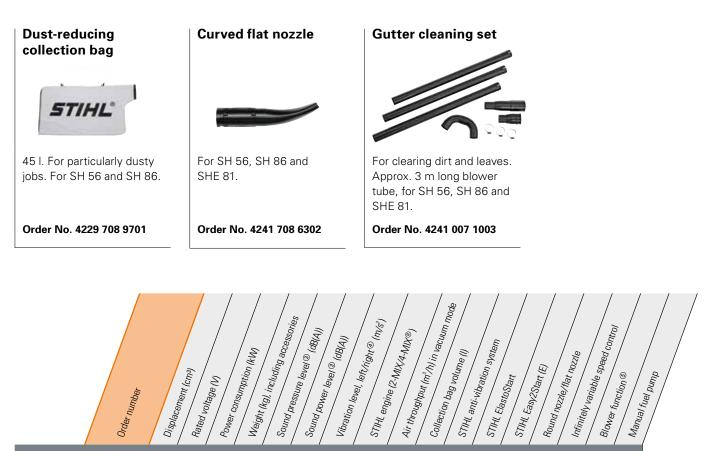
Order No. 4241 011 0912



240 V, 1.4 kW, 4.5 kg[®]. For large areas and around the home. Infinitely variable speed control, flat nozzle, blower function.

Order No. 4811 011 0838

For suitable fuels and lubricants, see page 188 onwards.



		/ .	/ .	/	/ /	/	/	/	/	/ .	/	/	/ .	/	/	/	/	/
Petrol vacuum shredders																		
SH 56 C-E	4241 011 0924	27.2	-	-	5.2 ^①	94	105	8.5/7.5	2-MIX	710	45	-	-	٠	●/O	•	•	•
SH 86 C-E	4241 011 0912	27.2	-	-	5.6 ^①	93	106	2.5/1.9	2-MIX	770	45	•	•	-	●/●	•	•	•
Electric vacuum shredders																		
SHE 81	4811 011 0838	-	240	1.4	4.5®	88	103	5.6/2.6	-	650	45	-	-	-	-/•	•	•	-
As standard E = Easy2Start Retrofittable (accessory)					③ K factor according to Dir. 2006/42/EC = 2.5 dB(A) ④ K factor according to Dir. 2006/42/EC = 2 m/s^2					S Vacuum shredder can also be used as a blower								





Technology

Sealing and air filter

All-around sealing and two foam filters keep even the finest particles from escaping.

2 STIHL MultiClean sweeping system

This system ensures the sweeping machine can handle all kinds of dirt. Even cans, plastic bottles, heavy and wet debris are no problem. The STIHL MultiClean PLUS with additional power sweep takes care of very fine dust. Debris is brushed up in front of the machine before it can get caught under the tool.

3 Long-lasting materials

The bristles made of low-wear nylon come with a four-year STIHL durability warranty.

Please note that not all products are equipped with the features listed here. Only the most important features are described on this page. For further explanations and information, see page 240 onwards or online at **www.stihl.com.au**.

Comfort

4 Practical waste container

The impressively tall and spacious container holds a large amount of debris, but takes up very little space. The tool can be stored upright on the container to save space, without any of the contents falling out.

5 Central height adjustment and bristle hold-down clamp Thanks to the central height adjustment, these sweeping machines can handle virtually any surface. The laterally projecting brushes and bristle hold-down clamp ensure that even areas directly along walls or curbs are a snap to clean.

6 Long-life transmission and ergonomic, height-adjustable push bar

Its low weight, long-running gear mechanism with superb power transmission as well as an ergonomically designed push bar make this sweeping machine easy to push.



Sweeping machines, battery sweeping machine and accessories

- For home and professional users
- For cleaning paths, car parks and driveways
- Sweeps coarse, fine, heavy and wet debris
- With the efficient STIHL MultiClean and MultiClean Plus sweeping systems

KG 550



Container capacity 25 I, sweep width 55 cm, 6.0 kg. For sweeping around the house. STIHL MultiClean sweeping system, 8-level central height adjustment, lateral wheels, suitable for outside, four-year durability warranty on the low-wear nylon bristles.

Order No. 4860 019 4704



Container capacity 50 I, sweep width 77 cm, 13.0 kg. For low-dust sweeping of large areas both indoors and outdoors. STIHL MultiClean PLUS sweeping system, 8-level central height adjustment, low-dust sweeping process, bristle hold-down clamp, ergonomically shaped 2-fold height adjustment push bar, lateral wheels, transport handle, can be stored upright to save space, four-year durability warranty on the low-wear nylon bristles.

Order No. 4860 019 4706



Battery sweeping machine for large areas both indoors and outdoors. STIHL MultiClean PLUS sweeping system, 8-fold central height adjustment, lateral guide roller, transport handle, stores upright to save space, ergonomically shaped 2-fold height-adjustable push bar. Easy and effortless to push due to the battery operation of the circular brushes and power sweep. This enables thorough cleaning of edges and corners, even when the machine is stationary. The low-wear nylon bristles come with a four-year STIHL durability warranty. Container capacity of 50 I, sweep width of 77 cm. Weight: 16.0 kg[®].

KGA 770 excluding battery and charger **Order No. 4860 011 4703**

For suitable lithium-ion batteries and other accessories, see page 8 onwards.

	Order _{Number}	Conto.	Swace Capacity ()	Rated width (cm)	Weight U.S.	Sound	Sound Pressure level®	For areas. [08](4)]	su up to (hr) Sweeping concern	Central .	Potentive Anglint adjustment	All-area for the	Bristle , Sealing + air £.	Egons	Battery operation of the pusch of the second	Indoor areas pourses pourses	-unes/sealed floors Outside area: Alterlocking paving aggregate area: Asthalt/Byons stones/sci.cuncter.	undestiones interlocking paving
Sweeping machi	nes																	
KG 550	4860 019 4704	25	55	-	6.0	-	-	300	MultiClean	•	-	_	-	-	-/-	-/-	•/•/•/•	
KG 770	4860 019 4706	50	77	-	13.0	-	-	1,500	MultiClean PLUS	•	•	•	•	•	-/-	•/•	•/•/•/•	
Battery sweeping	g machine																	
KGA 770	4860 011 4703	50	77	36	16.0 ^①	64	80	2,000	MultiClean PLUS	•	•	•	•	•	•/•	•/•	•/•/•/•	

② K factor according to Dir. 2006/42/EC = 2.5 dB(A)



Technology

1 Adjustable pressure/flow control on the machine For direct regulation of the water flow and the working pressure on the pump. Compared to regulation at the trigger (only recommended for temporary pressure regulation), this consumes significantly less power and protects the overall system.

2 Low-speed engine and robust brass pump head with ceramic pistons

Due to a greater pump displacement, the low-speed engine runs at a lower rpm. This increases the service life of the engine and pump and makes the tool run more quietly. The ceramic pistons reduce wear and tear to a minimum, thereby increasing the life of the pump.

3 Automatic switch-off function and delayed engine shut-down

In all high-pressure cleaners, the motor automatically switches off as soon as the trigger is released. The cleaner is then in standby mode. If the model also features the delayed engine shut-down, the engine will continue running for 20 seconds after the trigger has been released before going into standby mode. This reduces the frequency with which the tool is switched on and off, which increases the system's service life.

1

Please note that not all products are equipped with the features listed here. Only the most important features are described on this page. For further explanations and information, see page 240 onwards or online at **www.stihl.com.au**.



Compact high-pressure cleaners

- For cleaning jobs around the home and garden and for private car cleaning[®]
- For cleaning garden furniture, stairways, walkways and terraces.
- Versatile and handy
- Easy to transport and store

RE 88



10–100 bar, 520 l/h, 8.9 kg. Light and handy entry-level cleaner for occasional use. Rotary and fan jet nozzle, 6 m high-pressure mesh hose, accessories holder on casing, detergent spray set. **10–125 bar, 500 l/h, 19.2 kg.** Compact cleaner with additional quality features. Additional aluminium transport handle, larger wheel diameter, 8 m steel-reinforced hose, especially comfortable spraver holder, aluminium

telescopic handle, fold-out front cover with nozzle storage, quick-release coupling on the highpressure outlet.

Order No. 4777 012 4503

RE 119

Intertek GS

Order No. 4787 012 4504



10–110 bar, 440 l/h, 17.7 kg. Compact cleaner for comfortable operation. Aluminium telescopic handle, fold-out front cover with integrated nozzle storage, rotatable power cable holder, quick-release coupling on the high-pressure outlet, 7 m textile mesh high-pressure hose.

Order No. 4776 012 4504



10–135 bar, 500 l/h, 20.0 kg. The cleaner with excellent cleaning performance and maximum comfort. High-pressure hose reel with additional wind-up assistance, 9 m steelreinforced hose, holders for additional accessories such as rotating wash brush and flat textile hose.

Order No. 4778 012 4503

Accessories relating to this range can be found from page 150 onwards.

For retail pricing visit www.stihl.com.au

 Please observe the local regulations regarding the admissibility of vehicle cleaning.



RE 163 PLUS

10–150 bar, 650 l/h, 27.6 kg. The robust highend cleaner in the mid-range with PLUS-level comfort. Hose reel with 12 m steelreinforced high-pressure hose, flat textile hose with holder, brass pump head, low-wear, ceramic-coated pistons, pressure/flow control, pressure gauge, detergent tank and metering.

Order No. 4769 012 4504

Mid-range high-pressure cleaner

- For commercial use and tough domestic cleaning
- For a variety of uses such as in garages and workshops
- Operating pressure of up to 150 bar for removing even the toughest dirt and grime



Accessories for high-pressure cleaners **RE 88-RE 163 PLUS**

- For extending the range of possible applications
- Versatile solutions to make your work easier
- Accessories for special cleaning applications

Wash brushes



Large area wash brush 280 mm wide. For cleaning delicate surfaces. Integrated rubber lip, high-pressure nozzle, for RE 88 - RE 129 PLUS.

Order No. 4900 500 6000



Cleaning set For cleaning hard-to-reach areas. Includes fan jet nozzle, large area wash brush and angled nozzle (90°), for RE 88 – RE 129 PLUS.

Order No. 4900 500 6100



Rotating wash brush 160 mm diameter. Rotating inner brush, adjustable working angle, for RE 88 - RE 129 PLUS¹.

Order No. 4900 500 5900

Spray lance extension



RE 129 PLUS for models built since 2007.

Order No. 4900 500 0303

Surface cleaner



For quick and splash-free cleaning of large horizontal surfaces, for RE 88-RE 129 PLUS.

Order No. 4900 500 3903



RA 101

For quick and splash-free cleaning of large horizontal and vertical surfaces. Including spray lance extension, for RE 88 - RE 129 PLUS.

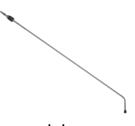
Order No. 4900 500 3902

Spray lances



470 mm with nozzle. For cleaning hard-to-reach areas. Reduced pressure for delicate surfaces, for RE 88-RE 129 PLUS[®].

Order No. 4900 500 1902



Long, angled 1,080 mm with nozzle. For cleaning hard-to-reach areas. for RE 88 - RE 129 PLUS.

Order No. 4900 500 1903

① Recommended for RE 88, RE 109, RE 119 and RE 129 PLUS: Use in combination with the spray lance extension (Order. No. 4900 500 0303)

Flat textile hose with holder



12 m long. Low-pressure hose including holder, can be easily rolled and unrolled. For space-saving storage directly on the tool, for RE 109–RE 163 PLUS[®].

Order No. 4900 500 8600

Foam nozzle



Powerful cleaning effect due to foam that adheres to the surface for a long time. Spray jet that can be adjusted vertically or horizontally, adjustable spray angle, dosage button for cleaning agent concentration, 1-litre bottle with large filler opening.

For RE 88-RE 129 PLUS Order No. 4915 500 9600

For RE 163 PLUS Order No. 4925 500 9600

Suction set



3 m long. For low-pressure water supply from rain water tanks and cisterns. It is recommended that a water filter is fitted, for RE 88 – RE 163 PLUS.

Order No. 4900 500 0500

High-pressure hose extensions[®]



For more range. With quick-release coupling.

7 m, steel-reinforced for for RE 108 – RE 128 PLUS **Order No. 4900 500 8211**

10 m, steel-reinforced for for RE 108 – RE 128 PLUS **Order No. 4900 500 8212**

Pipe cleaning set



15 m long. Also suitable for smaller diameter pipes. With nozzle, for RE 88 – RE 129 PLUS.

Order No. 4900 500 8000

Wet sandblasting device



For cleaning brickwork and metal parts. Best results with the STIHL blasting granulate SB 90, for RE 88 – RE 129 PLUS.

Order No. 4900 500 1801

Spray lances



Straight, without nozzle[®]. With quick-release coupling. For RE 163 PLUS.

Length 1,070 mm Order No. 4925 500 0962

Length 1,800 mm Order No. 4925 500 0963

Length 2,500 mm Order No. 4925 500 0964

Spray lance with rotary nozzle



Straight version. For attacking particularly stubborn dirt, rapidly rotating pencil jet for large areas, quick-release coupling. For RE 163 PLUS.

Order No. 4925 500 8304



For connecting high-pressure hoses. For RE 163 PLUS.

M24×1.5 Order No. 4925 503 0800

Water filter

Protects the pump against dirt from the water supply. $^{3}/_{4}$ " attachment.



Standard filter For RE 88 – RE 163 PLUS. **Order No. 4900 500 5402**



Professional filter For RE 163 PLUS. Order No. 4900 500 5401

② Recommendation for RE 109 and RE 119: When used in combination with the hose attachment (Order No. 4900 501 2001) the flat hose with holder can be stored directly on the cleaner. Max. water supply temperature = 20°C



Cleaning agents and maintenance products for high-pressure cleaners

Designed specifically for use with
STIHL high-pressure cleaners

- The right cleaning agent for every job
- Blasting granulate for the toughest dirt and grime

Auto & Outdoor **Cleaner / Degreaser**



For heavy duty cleaning of wheels, heavy equipment, engines, parts & tools, floors, driveways and more.

Spray bottle, 750 ml ready to use Order No. 7004 871 0446

4 | concentrate

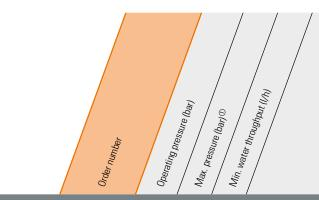
Order No. 7004 871 0449

Auto Wash & Wax



Foam premium vehicle wash for cars, bikes, trucks and boats. Quickly removes soils, road grime and bugs.

11 Order No. 7004 871 0447 41 Order No. 7004 871 0448



High-pressure cleaners, compact range [®]											
RE 88	4787 012 4504	10-100	120	350							
RE 109	4776 012 4504	10-110	120	380							
RE 119	4777 012 4503	10-125	140	400							
RE 129 PLUS	4778 012 4503	10-135	150	420							
High-pressure cleaners, mid range [®]											
RE 163 PLUS	4769 012 4504	10-120	160	570							
As standard O Max. permissible system pressure Detrefitteble (seasonard) O K faster seasonarding to Dis 2005 (42/00 ± 1.5 dD(4))											

O Retrofittable (accessory)

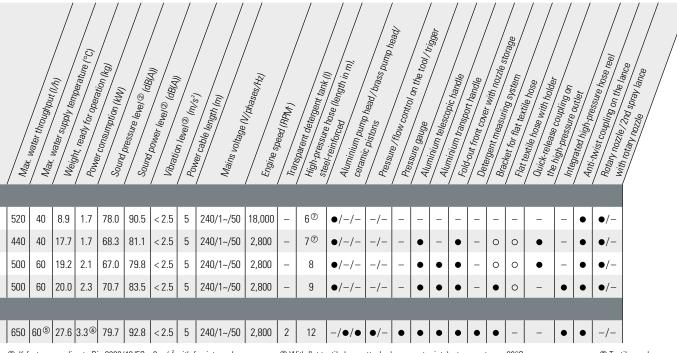
@ K factor according to Dir. 2006/42/EC = 1.5 dB(A)

Hand Wash Gel



Waterless gel, perfect for use in workshops, garages and at home.

Heavy duty hand cleaner, 500 gm Order No. 7004 871 0445



 K-factor according to Dir. 2006/42/EC = 2 m/s² with fan jet nozzle
Please comply with local waste water regulations when using STIHL high-pressure cleaners (s) With flat textile hose attached max. water intake temperature = 20° C (s) The electrical installation on site must have the necessary power capacity

⑦ Textile mesh



Technology

Delayed shutdown

Due to the automatic switch-on function, the vacuum continues to run for a short time after shutdown, so that residual dirt is vacuumed up and the hose is completely emptied.

2 Multiple filter system

Thanks to the multiple filter system, both coarse and fine dust is filtered effectively. The filter element is washable, hygienic, economical and eco-friendly.

Please note that not all products are equipped with the features listed here. Only the most important features are described on this page. For further explanations and information, see page 240 onwards or online at **www.stihl.com.au**.

Comfort

3 Integrated accessories box


With vacuum hose and power cable holder. For easy storage of accessories on the machine.

4 Filter cleaning

Optimum performance at all times through simple and quick cleaning of the filter element.

5 Speed control

For progressive adjustment of suction capacity on the machine.





1.4 kW, 210 mbar, 3,600 l/min. For getting rid of dust, dirt and liquids indoors and outdoors. Wet and dry vacuuming options, blower function by moving the suction tube to the exhaust port, multiple filter system, filter cleaning, switchable floor nozzle, universal nozzle, crevice nozzle.

Order No. 4784 012 4405

Wet and dry vacuum cleaners

- For cleaning companies, industrial use and professional applications in workshops
- All-purpose, for wet and dry dirt
- Comprehensive range of high-quality accessories

Accessories relating to this range can be found from page 156 onwards.

E = Automatic switch-on function/power outlet

For retail pricing visit www.stihl.com.au



1.5 kW, 250 mbar, 3,700 l/min. With multiple filter system, integrated accessories box and suction tube holder. Wet and dry vacuuming options, filter cleaning, filter element/bag, castors with locking brakes, stainless steel handle with quick-release coupling.

Order No. 4774 012 4401



Accessories for wet and dry vacuum cleaners

- For a whole range of different applications
- Nozzles for different applications
- Extension tubes and adapters
- Vacuum hoses

Filter bags



5-piece pack. Strong, ear-resistant material.

For SE 62 Order No. 4901 500 9004

With dust seal for SE 122 Order No. 4901 500 9007

Filter elements



For upgrade or replacement.

Strong paper for SE 62–SE 122 **Order No. 4709 703 5900**

Durable, washable PET liner, ideal for wet vacuum operation for SE 62–SE 122 Order No. 4742 703 5900



For regular or prolonged periods of wet vacuum operation. Stainless steel, for SE 62–SE 122.

Order No. 4901 501 0900

Heavy duty wet filters (not pictured)

For SE 61-SE 62 Order No. 7004 871 0101

For SE 122 Order No. 7004 871 4724

Car set



For cleaning different surfaces inside cars. Crevice nozzle (300 mm), dusting brush, brush nozzle and rubber nozzle, for SE 62– SE 122.

Order No. 4901 500 9500

Wet vacuuming set



For cleaning up liquids. Wet vacuum floor nozzle, angled rubber nozzle, stainless steel filter element, for SE 62–SE 122.

Order No. 4901 500 9400

Coarse dirt set



For cleaning up coarse dirt and debris. Coarse dirt nozzle, extension tubes (2 x 500 mm), connectors (2 x), vacuum hose 1.75 m long, 50 mm diameter, for SE 122.

Order No. 4901 500 9300

Nozzles for cleaning floors

(attachment diameter 36 mm)



Combi suction nozzle 280 mm wide. With footoperated switch for smooth surfaces and carpets, for SE 61–SE 122.

Order No. 4901 500 2503



Aluminium floor nozzle 330 mm wide. For dry vacuuming. Removable brush insert, for SE 62– SE 122.

Order No. 4901 500 2700



Wet vacuum nozzle 300 mm wide. For wet vacuuming, for SE 62– SE 122.

Order No. 4901 500 7200

Loading cloth

(not pictured) Replaces the filter bags to allow bagless vacuuming. Ideal for fine dust and long working periods.

For SE 122 Order No. 4774 703 5900

Nozzles for cleaning floors (attachment diameter



Universal floor nozzle 400 mm wide. For wet and dry vacuuming. Height-adjustable, for SE 62– SE 122.

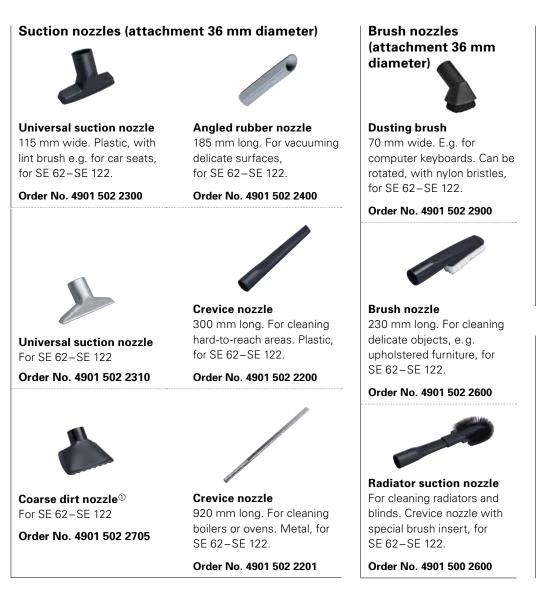
Order No. 4901 500 2705



Large area floor nozzle 450 mm wide. For large areas. Aluminium, adjust-able height, with replaceable insert.

With brush insert for SE 62–SE 122 Order No. 4901 500 2710

With rubber lip element for wet vacuuming for SE 62–SE 122 Order No. 4901 500 2711



Extension tubes



Attachment 36 mm diameter.

1 piece 500 mm in length Stainless steel for SE 62– SE 122

Order No. 4901 503 1601

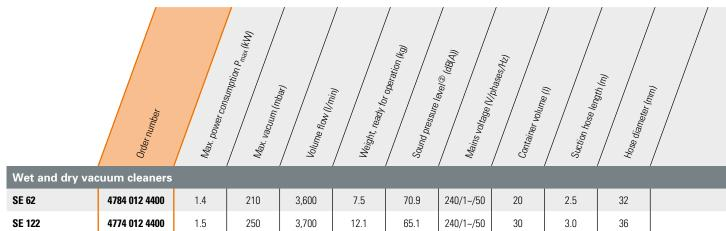
2 pieces 500 mm in length Aluminium for SE 62–SE 122 **Order No. 4901 503 1610**



Vac hose handle for SE 62 Order No. 4901 502 3015



Handle with connector for SE 122 Order No. 4901 500 4702



• As standard ② K factor according to Dir. 2006/42/EC = 2.0 dB(A)

Vacuum hoses



Ø 32 mm x 35 m for SE 62 Order No. 4901 501 0815

Ø 32 mm x 20 m for SE 122 Order No. 4901 501 0800



With adapter for power tools. Ø 27 mm x 3.5 m, for SE 62

Order No. 4901 500 0520



Ø 36 mm x 3.0 m for SE 62 - SE 122 **Order No. 4901 500 0504**

Connector



Ø 50/50 mm Order No. 4901 503 1200

Hose / wand connector



Ø 50/27 mm Order No. 4901 503 1501

Ø 50/32 mm Order No. 4901 503 1505

Ø 50/36 mm Order No. 4901 503 1500

Ø 50/50 mm Order No. 4901 503 1504

Adapter for power tools

For directly connecting electric power tools with vacuum capability to the vacuum hose.



Diameter 32 mm. Suction power control, for SE 62.

Order No. 4901 503 1508

STIHL professional tip:



If you want to get rid of the waste when and where it is generated, it is best to use our adapters for electric power tools. This allows you to connect the vacuum hose of your wet and dry vacuum cleaner directly to tools such as the jigsaw, sander, or planer, provided they offer a vacuum connection.

